Philadelphia Junior Tour Membership Registration

First-Time Registration

If you are registering for the Philadelphia Junior Tour for the first time, start at Phillyluniortour.com. From the home page, click "Become a Member" at the top of the page.

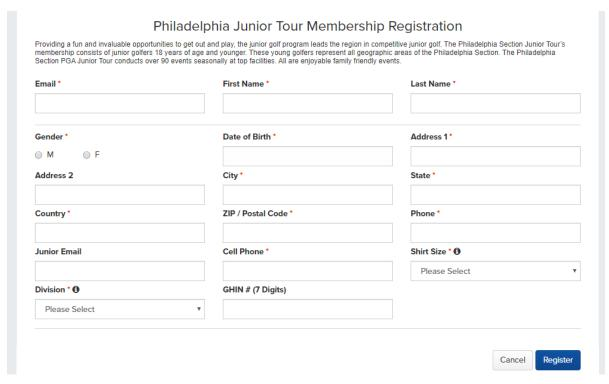


From the "Become a Member" link, you will be directed to the following Golf Genius page.



Select "Create Profile" to proceed to the page where you will fill out a registration form. If you are registering multiple siblings and would like all communication to go to the same email, please use the following formats for each accounts email address:

- Sibling 1 Email address: johnsmith@example.com
- Sibling 2+ Email address: johnsmith+siblingname@example.com

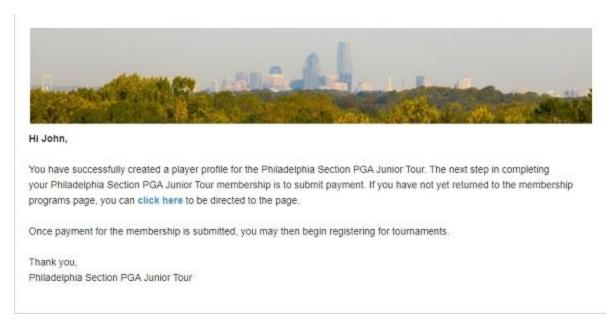


After clicking "Register", you will be directed back to the "Home" page. At this point, you can select the "Membership" option and then proceed to "Submit Payment".

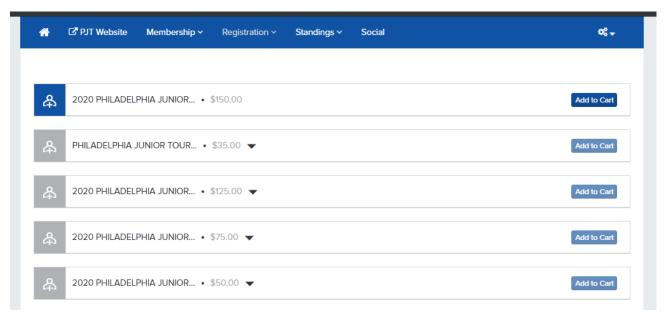




You will also receive an email to the address that was entered in the previous step that looks like the image below:



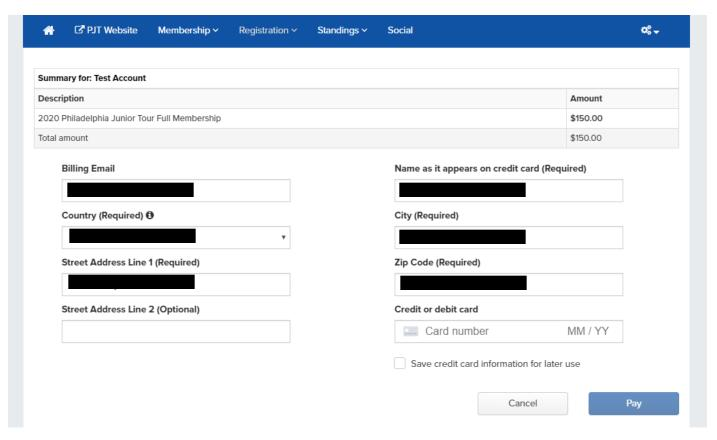
After receiving this email, you can follow the link in the email that will take you a page that looks like below:



Note: Only the membership programs that you meet eligibility requirements for will be available for selection on this screen.

Once you click "Add to Cart", you can either select any additional membership programs or you can select "Proceed to Checkout" in the top right-hand corner.

On the last screen, you will be asked to confirm the information from your original registration and then enter payment information.



Note: You can also save any payment information to be used later for tournament registrations.

Once payment has been submitted and approved, you should get a confirmation email and will be able to register for events.

If you have any further questions, please contact us at info@phillyjuniortour.com